ANZ INVESTMENTS MULTI-ASSET-CLASS SCHEME (marketed as the OneAnswer Multi-Asset-Class Funds) BALANCED FUND

This fund update was first made publicly available on: 11 February 2025

WHAT IS THE PURPOSE OF THIS UPDATE?

This document tells you how the Balanced Fund has performed and what fees were charged. The document will help you to compare the fund with other funds. ANZ New Zealand Investments Limited prepared this update in accordance with the Financial Markets Conduct Act 2013. This information is not audited and may be updated.

DESCRIPTION OF THIS FUND

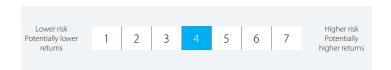
The Balanced Fund invests in similar amounts of income assets (cash and cash equivalents and fixed interest) and growth assets (equities, listed property and listed infrastructure). The fund may also invest in alternative assets.

The Balanced Fund aims to achieve (after the fund charge and before tax) over the long term moderate returns, allowing for moderate ups and downs in value.

Total value of the fund (\$) 820,968,928
The date the fund started 15 April 2010

WHAT ARE THE RISKS OF INVESTING?

Risk indicator for the Balanced Fund:



The risk indicator is rated from 1 (low) to 7 (high). The rating reflects how much the value of the fund's assets goes up and down. A higher risk generally means higher potential returns over time, but more ups and downs along the way.

To help you clarify your own attitude to risk, you can seek financial advice or work out your risk profile at anz.co.nz/OA-riskprofiletool.

Note that even the lowest category does not mean a risk-free investment, and there may be other risks that are not captured by this rating.

This risk indicator is not a guarantee of a fund's future performance. The risk indicator is based on the returns data for the five years ended 31 December 2024. While risk indicators are usually relatively stable, they do shift from time to time. The risk indicator will continue to be updated in future fund updates.

See the product disclosure statement (PDS) for more information about the risks associated with investing in this fund.

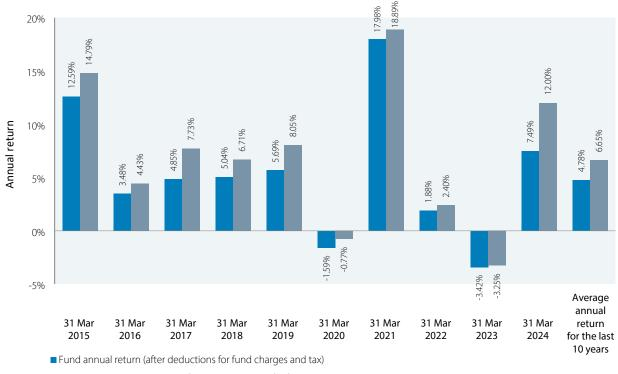
HOW HAS THE FUND PERFORMED?

| | Average over past five years | Past year |
|---|------------------------------|-----------|
| Annual return (after deductions for charges and tax) | 3.55% | 6.96% |
| Annual return (after deductions for charges but before tax) | 4.06% | 7.31% |
| Market index annual return (reflects no deductions for charges and tax) | 5.35% | 12.15% |

The market index annual return is calculated using the target investment mix and the indices of each asset class. The composition of the market index for this fund changed effective 2 December 2024 due to a change in the target investment mix and the underlying indices for the Australasian equities and international equities asset classes.

Additional information about the market index is available in the statement of investment policy and objectives on the offer register at www.disclose-register.companiesoffice.govt.nz.

Annual return graph



■ Market index annual return (reflects no deduction for fund charges and tax)

This shows the return after fund charges and tax for each of the last 10 years ending 31 March. The last bar shows the average annual return for the last 10 years, up to 31 December 2024.

Important: This does not tell you how the fund will perform in the future.

Returns in this update are after tax at the highest prescribed investor rate (PIR) of tax for an individual New Zealand resident. Your tax may be lower.

WHAT FEES ARE INVESTORS CHARGED?

Investors in the Balanced Fund are charged fund charges. In the year to 30 September 2024 these were:

| | % of net asset value |
|---|----------------------|
| Total fund charges ¹ | 0.93%* |
| Which are made up of: | |
| Total management and administration charges | 0.93% |
| Including: | |
| Manager's basic fee | 0.85% |
| Other management and administration charges | 0.08% |
| Total performance based fees | 0.00% |

| Other charges | Dollar amount per investor |
|---------------|----------------------------|
| Other charges | \$0 |

^{*}The manager expects that the fund charges for the next scheme year will be less than the fund charges disclosed in this fund update because the manager's basic fee was reduced to 0.83% effective 1 August 2024.

Investors are not currently charged individual action fees for specific actions or decisions (for example, for withdrawing from or switching funds). See the PDS for more information about Scheme fees.

Small differences in fees and charges can have a big impact on your investment over the long term.

EXAMPLE OF HOW THIS APPLIES TO AN INVESTOR

Sarah had \$10,000 in the fund at the start of the year and did not make any further contributions. At the end of the year, Sarah received a return after fund charges were deducted of \$696 (that is 6.96% of her initial \$10,000). Sarah did not pay any other charges. This gives Sarah a total return after tax of \$696 for the year.

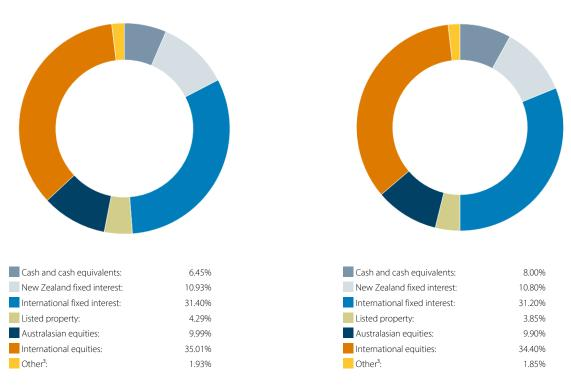
WHAT DOES THE FUND INVEST IN?

Actual investment mix²

This shows the types of assets that the fund invests in.

Target investment mix²

This shows the mix of assets that the fund generally intends to invest in.



Top 10 investments

| | Name | Percentage of fund net assets | Туре | Country | Credit rating (if applicable) |
|----|---|-------------------------------|----------------------------|---------------|-------------------------------------|
| 1 | Fisher and Paykel Healthcare Industries Ltd | 1.03% | Australasian equities | New Zealand | |
| 2 | Apple Inc | 0.86% | International equities | United States | |
| 3 | Microsoft Corporation | 0.72% | International equities | United States | |
| 4 | Nvidia Corporation | 0.70% | International equities | United States | |
| 5 | Auckland International Airport | 0.69% | Australasian equities | New Zealand | |
| 6 | Amazon.Com Inc | 0.66% | International equities | United States | |
| 7 | Infratil Ltd | 0.65% | Australasian equities | New Zealand | |
| 8 | Mastercard Inc | 0.63% | International equities | United States | |
| 9 | New Zealand Government 14/04/2033 3.50% | 0.61% | New Zealand fixed interest | New Zealand | AAA |
| 10 | Contact Energy Ltd | 0.59% | Australasian equities | New Zealand | |

The top 10 investments make up 7.14% of the net asset value of the fund.

Currency hedging

| | Benchmark hedging rate | Current hedging level |
|-------------------------------|--|-----------------------|
| Cash and cash equivalents | No foreign exchange exposure | _ |
| New Zealand fixed interest | No foreign exchange exposure | - |
| International fixed interest | Benchmark 100% hedged | 100% |
| Australasian listed property | Benchmark 100% hedged | 101% |
| International listed property | Benchmark 100% hedged | 100% |
| Australasian equities | Benchmark 75% AUD hedged (range of 0 - 100%) | 67% |
| International equities | (Developed) Benchmark 60% hedged (range of 0 - 100%) (Emerging Markets) Benchmark 0% hedged (range of 0 - 100%) | 61% |
| Listed infrastructure | Benchmark 100% hedged | 104% |

KEY PERSONNEL

This shows the employees who have the most influence on investment decisions in relation to the fund.

| Name | Current position | Time in current position | Previous or other current position | Time in previous or other current position |
|---------------|---------------------------------|--------------------------|---|--|
| George Crosby | Chief Investment Officer | 0 years and 10 months | General Manager Portfolio Completion, New Zealand Superannuation Fund | 2 years and 9 months |
| Mathew Young | Deputy Chief Investment Officer | 0 years and 9 months | Head of FX Strategy and Implementation, ANZ Bank New Zealand Limited | 5 years and 1 month |
| Qing Ding | Head of Asset Allocation | 0 years and 4 months | Portfolio Manager, New Zealand Superannuation Fund | 2 years and 2 months |
| Paul Gregory⁴ | Head of Investment Partnerships | 0 years and 9 months | Executive Director, Response and Enforcement, Financial Markets Authority | 3 years and 4 months |

FURTHER INFORMATION

You can also obtain this information, the PDS for the OneAnswer Multi-Asset-Class Funds, and some additional information from the offer register at www.disclose-register.companiesoffice.govt.nz.

NOTES

- 1. Our fund charges are inclusive of GST, where applicable.
- 2. The target and actual investment mix of this fund are based on:
 - the cash and cash equivalents held by the fund, and
 - the asset class of the underlying funds in which the fund invests.
 - They are not based on the cash and cash equivalents or any other assets held by the underlying funds.
- 3. This is an allocation to listed infrastructure.
- 4. Key personnel not named in previous fund update for the fund.